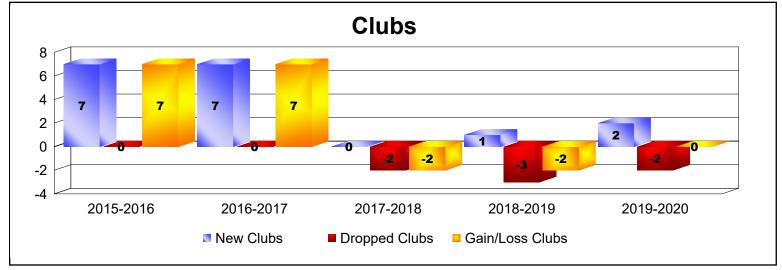
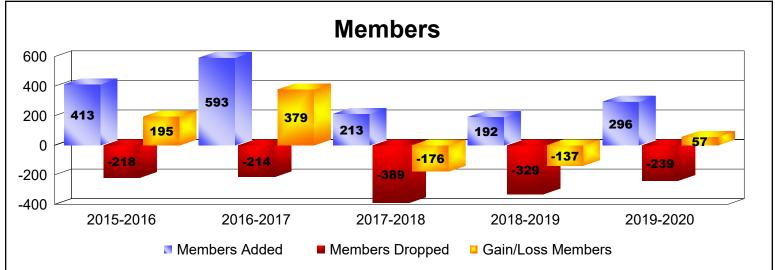
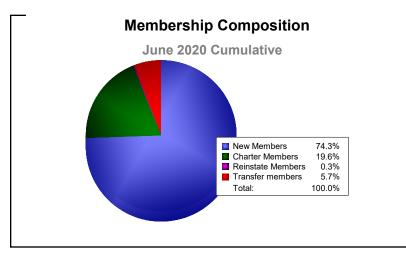
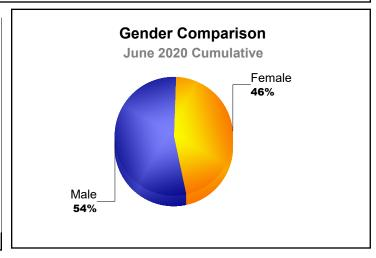
District 4 C4 As of June 2020 Cumulative

| Year | New Clubs | Dropped Clubs | Gain/ Loss Clubs | New Members | Charter Members | Reinstate Members | Transfer Members | Total Member Added | Total Members Dropped | Gain/ Loss Members |
|-----------|--------------|------------------|------------------------|----------------|--------------------|----------------------|---------------------|--------------------------|-----------------------------|--------------------------|
| 2015-2016 | 7 | 0 | 7 | 217 | 186 | 5 | 5 | 413 | -218 | 195 |
| 2016-2017 | 7 | 0 | 7 | 224 | 360 | 3 | 6 | 593 | -214 | 379 |
| 2017-2018 | 0 | -2 | -2 | 194 | 10 | 5 | 4 | 213 | -389 | -176 |
| 2018-2019 | 1 | -3 | -2 | 147 | 37 | 6 | 2 | 192 | -329 | -137 |
| 2019-2020 | 2 | -2 | 0 | 220 | 58 | 1 | 17 | 296 | -239 | 57 |
| Average | 3 | -1 | 2 | 200 | 130 | 4 | 7 | 341 | -278 | 64 |









MBR0065 Page 1 of 1 7/7/2020 3:39:11AM